# J U R N A L EKONOMI KUANTITATIF TERAPAN

Road Infrastructure Corruption Corruption, Road Infrastructure Quality And Income Inequality Shinta Wijayanti, Khoirunurrofik

Threshold Panel Method For Analysis Of The Effect Of Banking Investment Allocation On Banking Performance, A Cross Country Studies: Some OECD Countries Mahjus Ekananda

Determinant Of Foreign Exchange Reserve In 6 Asian Developing Country Before And During Crisis Pandemic COVID-19 Annis Khoirunnisa, Shanty Oktavilia

Price Transmission In The Indonesian Red Chili Market Static And Dynamic Models Rasidin Karo Karo Sitepu

Global And Country-Specific Geopolitical Risks And Exchange Rate Volatility: New Empirical Evidence From Indonesia Abdul Khaliq

The Effects Of Perceived Risks And Perceived Values On Online Purchase Intention: Evidence From Young Consumers In Indonesia Aurelia Sheryl Margono, Nindy Sasabela Perwitasari, Matthew Alexander Nathaniel, Navratilova Ivita Silalahi, Istijanto Istijanto

The Effect of Investment, Economic Growth and Education Level on Employment Opportunities and Poverty by Province in Indonesia I Gede Wiriana, I Ketut Sudibia

Welfare of Employment and Unemployment Due to Covid-19 in Gianyar Regency Ni Made Itarini, Ni Nyoman Yuliarmi, A.A. I.N Marhaeni

Influence Of Financial Technology (E-Wallet) On MSMEs' Turnover In Denpasar Ketut Shanti Cintya Devi, Ida Bagus Putu Purbadharmaja

The Effect Unemployment, Education And The Number Of Population On The Poverty Level In Bali Riska Dyah Puspita Loka

JEKT	Volumo 15		Halaman	Denpasar	ISSN
JENI	Volume 15	Nomor 2	163-323	Agustus 2022	2301-8968

eISSN: 2303 - 0186

# Determinant of Foreign Exchange Reserve in 6 Asian Developing Country Before and During Crisis Pandemic COVID-19

Annis Khoirunnisa, Shanty Oktavilia

#### ABSTRACT

This research looks at the factors that affect foreign exchange reserves in developing countries in Asia 6 in the period before and during the crisis due to the covid-19 pandemic. Used panel data regression estimates, which are a combination of time series data (Q1 2018-Q4 2020) and cross sections (India, Indonesia, Philippines, Thailand, Mongolia, and Uzbekistan). The variables used are foreign exchange reserves as the dependent variable then exchange rate, GDP, FDI, net exports, the period before and during the crisis (dummy) as independent variables. The results of this study are partially variable exchange rate, GDP, FDI, net exports have a significant positive effect on foreign exchange reserves. The period before and during crisis (dummy) have a different effect on foreign exchange reserves.

*Keywords*: Foreign Exchange Reserves, Developing Countries, Pandemic COVID-19, Panel.

#### Classification JEL: F31, O1, C33

### **INTRODUCTION**

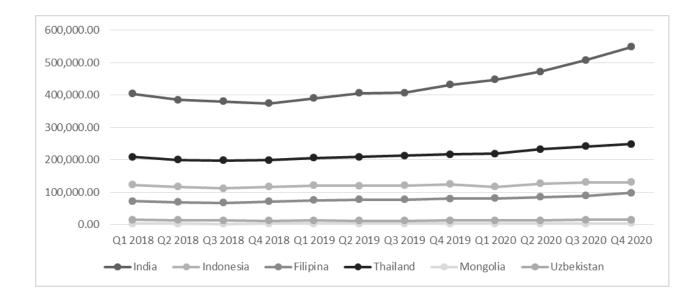
One of developing country problems is that it requires huge funding. The source of these funds comes from the country's foreign exchange reserves, which is an important aspect of seeing how far the country is in carrying out international trade and shows how strong a country's economy is. The accumulation of large foreign exchange reserves is one of the things used by developing countries to balancing effect of macroeconomic dynamics (Moore & Glean, 2016). The

effectiveness of storing large foreign exchange reserves increases the resilience of the country,s economy against shocks that occur anytime (Allegret , 2018). Availability of sufficient foreign exchange reserves in a country is one to maintain monetary and macroeconomic stability (Sayoga & Tan, 2017). Foreign exchange reserves are important as a crisis buffer (Blanchard et al., 2010).

things used by developing countries to The World Bank classifies group of balancing effect of macroeconomic countries according to per capita income. dynamics (Moore & Glean, 2016). The Low-income (<\$1,036/year), lower-middle

income (\$1,036-\$4,046/year), upper- effect on the economy whose impact middle income (\$4,046-\$12,535/ year) and spread throughout the world, especially high income countries of more than the Asian region. This continued impact of \$12,535/ year (World Bank, 2020). So far, the economy affects the real sector. World Bank has recorded that there are International economic activity has been 109 middle-income countries in the world shaken by various new rules to break and which occur according to the per capita prevent a bigger impact. income.

The global health crisis that started in China at the end of 2019 caused contagious



# of Developing Countries in Asia 6 (million US\$), processed

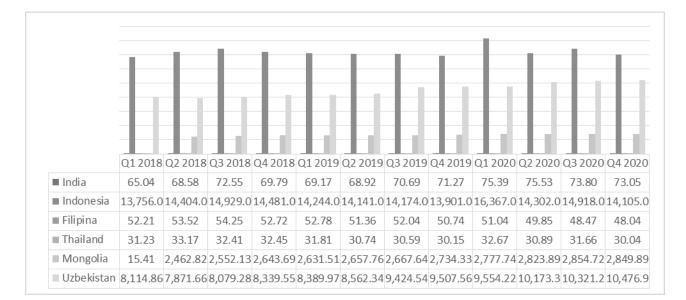
Source: International Financial *Statistics* (IFS)

In general, there has been an increase over the twelve quarters in Figure 1 of

Figure 1. The Foreign Exchange Reserves foreign exchange reserves in developing Asia 6 (India, Indonesia, Philippines, Thailand, Mongolia, and Uzbekistan). These countries have higher foreign exchange reserves growth than other developing countries in Asia. The movement of foreign exchange reserves

tends to be slow in the period before pandemic. The total increase in the foreign exchange occured due to various factor, was pandemic, while during pandemic it deficit which affect in conditions of economic turmoil. Various direct investment as well as global countries are shaken by the economic crisis economic conditions that are exchange reserves are increasing rapidly.

Change in the position of foreign exchange reserves of developing countries both internal factors and external. One of only 1% in the period before the internal factors is the trade balance the balance of reached 20%. This is very fast movement payment. External factors are the influx of alwavs due to the covid-19 pandemic, but foreign changing and cannot be predicted in advance such as a crisis. This includes the covid-19 pandemic.

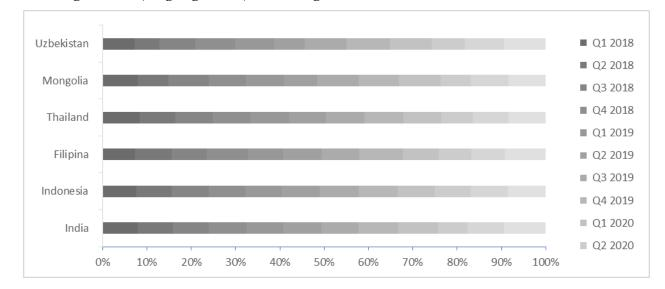


# Figure 2. Exchange Rates of Developing Countries in Asia 6 (domestic currency per US\$).

# Sourc: International Financial Statistics (IFS)

It can be seen in Figure 2 that the condition of the exchange rate of each country tends to be stable, there are also times when the exchange rate depreciates against the Dollar. The currencies of India, Indonesia, Mongolia and Uzbekistan experienced the highest depreciation in Q2 2020, Q1 2020, Q3 2020 and Q4 2020, which were periods during the pandemic. While the Philippines and Thailand currencies experienced the highest depreciation in Q3 rate stability plays an important role in 2018 and Q4 2020 which were the period overall before the pandemic. The turbulence that performance (Abbas et al., 2020). In the occurred in international trade certainly long term, the exchange rate has an impact affected the exchange rates of each on foreign exchange reserves, as well as in country. Foreign exchange reserves are the short term the exchange rate is also affected by the trade balance, foreign maintained its stability (Jena & Sethi, direct investment, foreign debt exchange rates (Yugang, 2017). Exchange

trade and macroeconomic and 2020).



# Figure 3. Gross Domestic Product (GDP) Growth of Developing Countries in Asia 6 (%), processed.

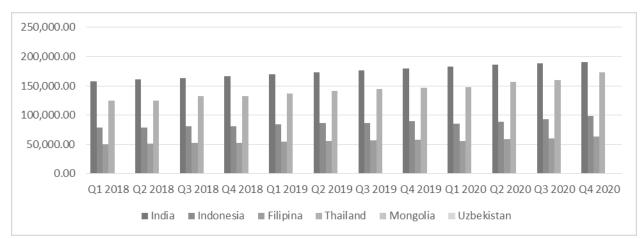
Source: International Financial *Statistics* (IFS)

Figure 3 shows the trend of increasing GDP in each country. The period before the Q1 2018-Q4 2019 pandemic had positive GDP growth, in contrast to GDP growth during the Q4 2019-Q4 2020 pandemic which showed small numbers in each country. India before and during pandemic had GDP growth was stagnant at 6 %. Indonesia amounted \$ 556,994,900 equivalent to 16% before pandemic, and of \$-87,276,400 during pandemic equivalent with -2%. Philippines prepandemic growth was \$624,754 equivalent to 15%, and during the pandemic of \$-344,778 equivalent to -6%. Thailand, Mongolia and Uzbekistan had GDPs of

\$167,738 \$603,036 and 33% in the pre-pandemic period and of \$- foreign exchange reserves (Ana Maria, 193,162 \$-248.068 and equivalent to -5%, - 7% and -3% during the growth activities and trade, causing countries. However, in general, GDP income according to Keynes has a negative growth shows an upward trend, meaning relationship to foreign exchange reserves. crisis.

a method for calculating GDP as national income which includes the value

\$3,915,301, of goods and services in a certain period of respectively, or equivalent to 4%, 19% and time. GDP is a significant determinant of \$-487,390 or 2015; Bosnjak et al., 2019). Strong economic will followed be by the pandemic. The small numbers during the accumulation of foreign exchange reserves pandemic were caused by macroeconomic because national income affects foreign disrupted international exchange reserves through international recessions in various trade mechanisms (Astuty, 2020). National that GDP grows very rapidly in times of Meanwhile, according to the monetarist approach, national income has a positive influence on foreign exchange reserves.

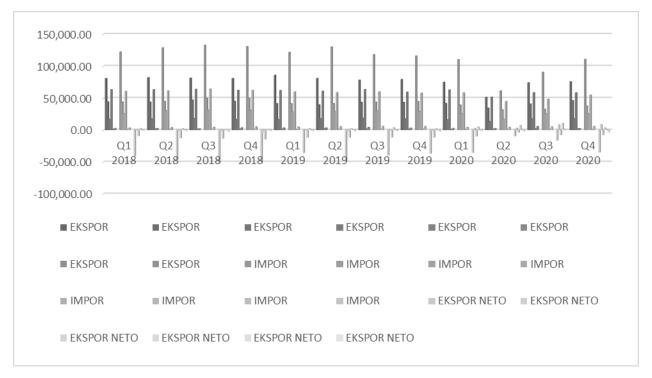


# Figure 4. Foreign Direct Investment (FDI) of Developing Countries in Asia 6 (US\$)

Source: International Financial Statistics (IFS)

FDI growth in each country tends to be stable. Before the pandemic showed a fairly good increase compared to the increase during the pandemic. 12% for India, 10% for Indonesia, 11% for the quarters starting from Q1 2018-Q3 2019. As economic shock (Suman & Aman, 2021). for the period during the pandemic for five The quarters from Q4 2019- Q4 2020 had 6% investment and foreign exchange reserves Indonesia gains for India, affect the value of foreign exchange income.

Philippines, 16% for Thailand, 12% for reserves, with increasing FDI it can also Mongolia and 7% for Uzbekistan for seven help maintain liquidity in the event of an relationship between direct and the is that if direct investment enters a Philippines 10%, Thailand 18%, Mongolia country, it can affect the condition of the 5% and Uzbekistan 0%. FDI is a source of country's real sector. The increase in the income for a country in the form of direct flow of funds will be accompanied by an investment. Studies conducted in India increase in foreign exchange because in show that FDI is one of the factors that can this case it is one of the sources of country



# Figure 5. Export, Import, Export Net of **Developing Countries in Asia 6 (US\$)**

Source: International Financial Statistics (IFS)

Figure 5 shows the net export data for each country obtained from the difference between exports and imports. The growth of net exports before the pandemic

\$8,271.00, \$10,397.00 and The period before the experienced more trade deficits compared short term, imports activities will reduce there was an economic shock. Exports financing. Through exchange reserves. activities will generate a portion of foreign Juniawaty, 2022). exchange reserves. An increase in exports will improve the performance of the current account surplus and will improve the condition of foreign exchange reserves (Dananjaya et al., 2019; Andriyani et al.,

experienced a more trade deficit than 2020; jalunggono et al., 2020; Natasha & during the Covid-19 pandemic. India and Aminda, 2021). Exports bring in foreign Philippines have high import growth in exchange which is then used to pay for each quarter resulting in a continuous imports and the interests of the domestic trade deficit. The largest deficit was in Q3 economic sector. Theoretically, there is a 2018 of \$-51,477.00 experienced by India, positive correlation between exports and while the Philippines amounted to \$- the growth of foreign exchange reserves. If 14,551.15, both of which experienced the exports decline, foreign exchange reserves largest trade deficits in the pre-pandemic will also decrease, and vice versa. The period. It is different with Indonesia, amounts of imports will affect changes in Thailand, and Mongolia. Data shows the the BOP value which affect foreign three countries experienced the highest exchange reserves. The dependency of trade surpluses during the pandemic, imports can reduce trade profits so that it namely in Q3 2020 and Q4 2020 of affects the BOP in the long term (Civcir et \$1,063.00, al., 2021). In the short and long term, respectively. Uzbekistan experienced a imports have no effect on foeign exchange surplus only once in Q3 2020 of \$850.71. reserves (Laksono & Tarmidi, 2021). This pandemic means, if there is an economic crisis in the to the period during the pandemic when foreign exchange reserves for domestic Theoretically, the more have a positive relationship with foreign financing for import activities, the balance export of payment will be in deficit (Arifin &

> Based on background that has been explained that foreign exchange reserves are related to international trade. Foreign exchange reserves period before and

the pandemic are fluctuated. availability before the pandemic showed an increase but it was not as goood as compared to conditions during the pandemic. the increase in total foreign exchange reserves in India, Indonesia, Philippines, Thailand, Mongolia and Uzbekistan before pandemic was only 1% then during pandemic it was 20%. This is not followed by several influencing factors. The depreciating exchange rate, GDP and FDI which decreased during the pandemic as well as trade fluctuations that occured in each country both in the periode before and during the pandemic. Based on those problems, researchers are interested in studying and analyzing further the factors that affect foeign exchange reserves before and during the covid-19 pandemic.

Various studies that have been conducted state that the elements in the International Balance of Payments (BOP) affect the availability of a country's foreign exchange reserves (Bosnjak, 2019; Andriyani et al., 2020; Laksono & Tarmidi, 2021; Suman & Aman, 2021). Therefore,

during for the period before and during this study uses a grand theory that shows the pandemic are fluctuated. The the factors that influence the BOP.

> Monetarist Approach to the Balance of Payment Theory (MABP) is an approach that views the BOP as a monetary phenomenon which there is a relationship between balance of payments and money supply. This approach explains the balance of payments with a fixed exchange rate and a floating exchange rate (Oluwole & Oloyede, 2020). The money supply is determined by the availability of foreign exchange reserves and domestic credit. The demand for money is determined by national income, inflation and interest rates. This supply and demand for money makes foreign exchange reserves the dependent variable and forms the basis for a monetarist approach to foreign exchange reserves.

> The elasticity approach in the Keynesian Balance of Payment Theory developed by Robinson in 1937 focuses on the elements contained in the balance of payments and the exchange rate. The relationship described in this theory is through the price mechanism where if the exchange rate depreciates it will cause the price of

export goods to increase and eventually an RESEARCH METHODS increase in exports. This causes a surplus in the trade balance which in turn can increase foreign exchange reserves. Through this approach, the exchange rate is positively related to foreign exchange reserves. Studies conducted in developing countries show that in the period before the crisis, shocks that occurred in the exchange rate played a small role in changes in foreign exchange reserves, so that after the crisis the central bank intervened to maintain exchange rate stability and avoid depreciation, which in turn could maintain changes in foreign exchange reserves (Chen & Ling, 2019). The mercantilists believed that the state had to do large exports and minimize imports so that the economy of a country was in a state of surplus. In mercantilist theory, the emphasis of international trade is on exports. A country that carries out exports will get results or revenues in the exchange. This foreign exchange reserve will be used to finance obligations and imports to foreign parties (Krugman & linear logarithm. The linear logarithm Obstfeld, 2018).

This study using quarterly data from Q1 2018-Q4 2020 in developing Asian countries namely India, Indonesia, Philippines, Thailand, Mongolia and Uzbekistan. Source of data obtained from the official site International Financial Statistics (IFS). Data obtained is the panel data which is a combination of time series and cross section data (Gujarati, 2012; Widarjono, 2017). The variables used are foreign exchange reserves the as dependent variable, while the independent variables are the exchange rate, GDP, FDI, net exports as well as before and during the covid-19 pandemic as a dummy variable, using panel data regression in which there is variable dummy to see the effect of foreign exchange reserves before and during the crisis due to the covid-19 pandemic.

CDit = F(Kursit, GDPit, FDIit, EKSit, IMPit, Dit..(1)

form of foreign exchange or foreign  $CDit = \beta 0 + \beta 1 K ur sit + \beta 2 G DPit + \beta 3 F DIit + (\beta 4 E K Sit - \beta 2 G DPit)$ 

> This study uses a transformation of a model is a model in which the dependent

variable and the independent variable are t transformed into logarithmic (Gujarati, 2012). Logarithmic transformation is used to avoid bias in the model (Mahmudah, 2019). The model equation of this research is the transformation of equations 1 and 2 as follows:

= Period time research (Q1

form 2018-Q4 2020)

# **RESULTS AND DISCUSSIONS**

# Results

Panel data analysis results via *chow* test, *hausman* test, and *lagrange multiplier test* for choose the model to be used in research (Widarjono, 2017).

 $LCDit = \alpha 1LKursit + \alpha 2LGDPit + \alpha 3LFDIit + \alpha 4EKSNETit + \alpha 5DPERit$  $+ \mu it ... ... Table 1, Chow Test Results$ (3)

		Effect	Statistics	Probability		
Description	:	Test		5		
		Cross-	258,944597	0.0000		
LCD	= The change of foreign					
exchange		Cross-	223.287573	0.0000		
		section Chi-				
LKURS	= The change of exchange	square				
rata	0 0		esults of dat	a processing	using F-	
rate				a processing	uome L	
LGDP	= The change of GDP	views 9, 2	2022			
LODI	The change of GDT	TT 11	1 1 11	1.	1 (1	
LFDI	= The change of FDI	Table	I snows the	e test result	and the	
			Cross-section F value is 99.051727 with a			
EKSNET	= Net Exports	probabili	ty of 0.0000	. The probal	oility of	
DPER	PER = dummy variable period		sults has a	value less th	an 0.10	
economy conditions; 0 = period before		(α=10%),	it can be c	oncluded that	t H0 is	
pandemic; 1	= period during pandemic	rejected and the best model is Fixed Effect			d Effect	
		(FEM).				
0	= Constanta	<b>、</b>				
a. a. a.	-Coefficient regression	Table 2. Hausman Test Results				
$a_{1,a_{3,}}a_{5}$	=Coefficient regression	Test	Chi-Sq	. Prob		
μ	= Error term	Summary	-			
μ		Random	0.00000	0 1.0000		
i	= Country	cross-secti	on			

Source: Results of data processing using E- Table 4. Normality Test Results views 9, 2022

The test results in table 2 can be seen Source: Results of data processing using Efrom score probability Chi-Square is 1.0000, the value is greater than 0.10 ( $\alpha$ =10%). It can be concluded that the best model is Random Effects (REM).

Table 3. Lagrange Multiplier Test Results

	Cross- section	Both
Breusch-	314.5986	318.5230
Pagan	(0.0000)	(0.0000)

Source: E-Views 9 data processing results, 2022

Table 3 the value from Breusch-Pagan in the Both column is 0.0000, this value is less than 0.10 ( $\alpha$ =10%). It can be concluded that the best model is Random Effect (REM). The three tests have been carried out, the conclusion of the test is that the best model will be used in the study is the Random Effect Model (REM) approach.

# **Classic Assumption Test**

To determine the condition of the data whether there are some problems with the classical assumptions. A good regression is if the model does not find a correlation (Gujarati, 2012).

Jarqu	e- Bera			2.765495		
Prob	ability			0.250888		
C	п	1.	( 1 )	•	•	Г

Views 9, 2022

A data is declared normally distributed if the probability value of Jarque-Bera is greater than alpha (Gujarati, 2012). In this study, the alpha used was 5%. Jarque-Bera probability value is 2.765495, the value is greater than 0.10 ( $\alpha$ =10%) meaning that the data is normally distributed.

Table 5. Multicollinearity Test Results

Variabl	LOG(E	LO	LO	EX	DP
e	ХСНА	G(G	GS	NE	ER
	NGE)	DP)	(FD	Т	
			I)		
LOG(E XCHA NGE)	1.00000 00	0.51 8213	- 0.6 226 31	0.4 039 71	0.0 088 03
LOG(G DP)	0.51821 3	1.00 0000 0	0.3 243 62	- 0.5 546 4	0.0 060 29
LOG(F DI)	- 0.62263 1	0.32 4362	1.0 000 000	- 0.3 531 78	0.0 228 18
EKSNE T	0.40397 1	- 0.05 5464	- 0.3 531 78	1.0 000 000	0.1 694 48
DPER	0.00880	0.00	0.0	0.1	1.0

					t-Stat	Prob	Results
18 48 000 Exchange - 0.0355	18	48	000	Exchange	-	0.0355	Significant

Source: Results of data processing using E-Views 9, 2022

results Based on the of the multicollinearity test conducted, it shows that correlation value of the the independent variable used has a value less than 0,8 meaning that there is no linear relationship between the independent variables and the model is free from the assumption of multicollinearity.

The next classic assumption test is heteroscedasticity and autocorrelation test. This study uses a random effect model with the Generalized Least Squares (GLS) approach so that the test is not continued in the heteroscedasticity test because the GLS approach is used to cure heteroscedasticity symptoms. Autocorrelation only occurs in time series data so that testing on panel data will be in vain (Nachrowi, 2006).

# **T-statistic** Test

Statistical calculations are said to be significant if the probability value is less than alpha.

Table 6. T-statistic results

Variable	t-Stat	Prob	Results
Exchange	-	0.0355	Significant
rate	2.146353		
GDP	1.951231	0.0553	Significant
FDI	3.816894	0.0003	Significant
EKSNET	2.952603	0.0044	Significant
DPER	1.719300	0.0902	Significant

Source: E-Views 9 data processing results, 2022

The results in table 6 explain that partially the exchange rate, GDP, net export FDI and dummy variables are significant at 0.10 ( $\alpha$ =10%). This means that the variable exchange rate, GDP, FDI, net exports have a significant effect on foreign exchange reserves and the dummy variable for different periods on foreign exchange reserves.

Table 7. F- Statistic Test

F- Statistics	21.56270
Prob (F- Statistics)	0.000000

Source: E-Views 9 data processing results, 2022

The value of F-statistics in table 7 is 21.56270 with a probability of F-statistics of 0.000000. It can be concluded that the probability value of F-statistics is less than 0.10 ( $\alpha$ =10%), meaning that the quantitative independent variable and the dummy variable simultaneously affect the dependent variable.

# Coefficient Determination Test (F Squared)

Viewed from table 8 the results of the Random Effect Model, the R-Squared value is 0.620283, which means that 62 percent of the dependent variable can be explained by variations in the independent variable. This means that the variables of exchange rate (exchange rate), GDP, FDI, net exports and the period before and during the pandemic used in the model are able to explain the foreign exchange reserve variable by 62 percent and 38 percent of the foreign exchange reserve variable is explained by other factors that are not used. in models.

#### **Analysis Results Panel Data Regression**

Table 8. Random Effect Model Results

Variable	Coeffici	t-Stat	Prob
	ent		
constant	5.917256	4.7451	0.00
		86	00
LOG(EXCHAN	-0.250217	-	0.03
GE)		2.1463	55
<i>,</i>		53	
LOG(GDP)	0.170079	1.9512	0.05
	_	31	53
LOG(FDI)	0. 390364	3.8168	0.00
		94	03
EXNET	5.36E-60	2.9526	0.00
	J.JUE-00	03	44
DPER	0.041812	1.7193	0.09
	0.041812	00	02

(R- Source: Results of data processing using E-Views 9, 2022

The Random Effect Model in table 8 shows results that all variable independent are significant at 0,10 ( $\alpha$ =10%). Table 8 shows the estimation results of the random effect model and the regression coefficient values for each research variable are obtained, namely:

### Discussions

The results of data processing that have been carried out show that the results of the exchange rate variable have a positive and significant effect on foreign exchange reserves in developing countries in Asia 6 with a coefficient value of -0.25021. Based on these results, it can be concluded that each exchange rate depreciates by 1 percent, it will reduce foreign exchange reserves with the assumption of ceteris paribus. According to the results obtained are in line with the hypothesis in this study. An appreciating exchange rate will encourage foreign exchange reserves to increase. The results of this study are also in line with research in South Africa which

states that the exchange rate significantly effect on foreign exchange reserves in affects foreign exchange reserves in the developing countries in Asia 6 with a long term but has no effect in the short coefficient value of 0.170079. Based on term, this study shows that the exchange these results, it can be concluded that an rate is a significant determinant of foreign increase in GDP by 1 percent will increase exchange reserves in South African foreign exchange reserves with countries (Sanusi et al., 2019). In addition, assumption of ceteris paribus. These the results of other studies also show that results are in accordance with the the exchange rate has a significant effect on hypothesis in the study. An increase in foreign exchange reserves (Isramaulina GDP will encourage an increase in foreign Ismaulina, 2021). The results of this study exchange reserves as well. The results of are not in line with research conducted in this study are in line with research Indonesia which states that the exchange conducted in Eswatini which revealed that rate has no effect but significant on foreign foreign exchange reserves were driven by exchange reserves (Indriany A.L et al., GDP as well as government spending 2021). Developing country economies use (Khomo., et al, 2018). In addition, research foreign exchange reserves during times of conducted in GCC countries also states crisis and allow the exchange rate to that GDP is one of the macroeconomic depreciate (Dominguez et al., 2012). components that affects foreign exchange According to the Keynesian Balance of reserves (Azar & Aboukhodor, 2017), as Payment Theory, through an elasticity well as other studies which state that GDP it states that approach, devaluation will improve the trade balance reserves (Islami & Rizki, 2018; Astuty, deficit so that the accumulation of foreign 2020). exchange reserves will increase.

conducted show results that GDP variable significant effect on foreign exchange has an effect positive and significant to reserves in developing countries in Asia 6.

the currency has a significant effect on foreign exchange

The results of data processing show that Processing of data that has been the FDI variable has a positive and

can be concluded that an increase in FDI of exchange reserves with the assumption of 1 percent will increase foreign exchange ceteris paribus. This result is in accordance reserves. This result is in accordance with with the hypothesis of this study which the research hypothesis that FDI has a states that net exports have an effect on positive effect on reserves. The increased flow of funds from as several previous studies which revealed abroad as a source of state income will be that net exports are related to foreign accompanied by an increase in foreign exchange reserves (Minhaj & Wahyudi, exchange reserves. This research is in line 2022). Net exports, which are with previous research in India which difference between exports and imports, stated that increasing FDI can help foreign have an important role in the BOP because exchange reserves to maintain liquidity in exports and imports are an element that the event of an economic shock (Suman & measures all international transactions. Aman, 2021). Developing countries with Net exports have two characteristics, good accumulation of foreign exchange namely negative if imports are worth more reserves are investors through FDI because at optimal balance deficit, and positive if the value of levels generate positive movements and growth trade balance surplus. So that if net exports in technology and current transactions, are positive, the better it will be in helping this is what attracts FDI inflows (Wang, to improve the BOP which ultimately 2019).

The net export variable has a positive and significant effect on foreign exchange reserves in developing Asian countries 6 according to the results of data processing. It can be concluded that an increase in net

With the assumption of ceteris paribus, it exports of 1 percent will increase foreign foreign exchange foreign exchange reserves. This is the same the able to attract foreign than exports, which is called a trade of foreign exchange reserves exports is more, which is also known as a increases foreign exchange reserves. The Mercantilist theory also states that the state must export large amounts of imports and minimize imports so that the trade balance is in a surplus, the emphasis in this theory is on exports.

Foreign exchange reserves in the period before and when pandemic different at the countries level of =10%, it means that there is conditions, shocks can occur at any time difference in foreign exchange reserves of which of course affects the country's 0.41812 with assumption ceteris paribus. economic conditions. The governments of The increase that occurred in the pre- developing countries have to maintain the pandemic period was lower but it was also availability of foreign exchange reserves so better because the influencing factors were that they are always in good condition, in at a value that tends to be stable, while the event of a shock that is severe enough what happened during the pandemic was the an increase in foreign exchange reserves availability of foreign exchange reserves. which was not accompanied by stability in Foreign exchange reserves are very the influencing factors. This is in line with important in overcoming the crisis. research on the financial crisis that occurred in 2008 which showed that the accumulation of foreign exchange reserves before the crisis was better than after the crisis (Dominguez et al., 2012).

#### CONCLUSION

Based on analysis that has been done, it is concluded that the exchange rate, GDP, Allegret, J. P., & Allegret, A. (2018). The FDI, and net exports affect foreign exchange reserves. Meanwhile, foreign exchange reserves in the period before and during the pandemic were different or not the same. Exchange rates, GDP, FDI, and affect foreign exchange exports net reserves partially and simultaneously.

Economic stability in developing follows global economic country can survive with the

# REFERENCES

- Abbas, S., Nguyen, V. C., Yanfu, Z., & Nguyen, H. T. (2020). The impact of China exchange rate policy on its trading partners: Evidence based on the GVAR model. Journal of Asian Finance, Economics and Business, 7(8), 131-141. https://doi.org/10.13106/JAFEB.2020 .VOL7.NO8.131
- role of international reserves holding in buffering external shocks. Applied 50(29), 3128-3147. Economics, https://doi.org/10.1080/00036846.20 17.1418075
- Andriyani, K., Marwa, T., Adnan, N., & Muizzuddin, (2020).The M. Determinants of Foreign Exchange Reserves: Evidence from Indonesia. The Journal of Asian Finance, Economics

and Business, 7(11), 629-636. https://doi.org/10.13106/jafeb.2020.v ol7.no11.629

- Arifin, M. Z., & Juniawaty, R. (2022). Analyzing the influence of Export and Import on the Foreign Exchange Reserves of Indonesia from 1997 to 2018. 1(1), 24-30.
- Astuty, F., Manajemen, P., & Prima, U. (2020). Pengaruh Produk Domestik Bruto , Ekspor Dan Kurs Terhadap Cadangan Devisa Di Indonesia. 4(2), 301–313. https://doi.org/10.29408/jpek.v4i2.29 98
- Azar, S. A., & Aboukhodor, W. (2017). Foreign Exchange Reserves and the Macro-economy GCC in the Countries. Accounting and Finance Research, 6(3), 72. https://doi.org/10.5430/afr.v6n3p72
- Blanchard, O., Faruqee, H., Das, M., 2010. The initial impact of the crisis on emerging market countries. Brookings Papers on Economic Activity, Spring, 263-323.
- Bosnjak, M. (2019). Determinants Of Foreign Exchange Reserves In Croatia : A Quantile Regression Approach. June.
- Chen, S., & Lin, T. (n.d.). Do Exchange Rate Shocks have Asymmetric Effects on Reserve Accumulation? Evidence from Emerging *Markets*\*. https://doi.org/10.1111/sjoe.12348
- Civcir, I., Panshak, Y., & Ozdeser, H. (2021). A multi-sectoral balance of payments constrained growth approach with intermediate imports: The case of Nigeria. Structural Change and Economic Dynamics, 56, 240-250. International Liquidity - IMF Data. (n.d.).

https://doi.org/10.1016/j.strueco.202 0.12.002

- Dhuita, R., Minhaj, H., Wahyudi, I., & Sekuritas, J. (2022). Analysis The Effect of Net Exports and The Rate of Exchange On Indonesia ' s Foreign Exchange Reserves in 1990-2020. 5(2), 159-168.
- Dominguez, K. M. E., Hashimoto, Y., & Ito, T. (2012). International reserves and the global financial crisis. Journal of International Economics, 88(2), 388-406. https://doi.org/10.1016/J.JINTECO.2 012.03.003
- Exchange Rates incl. Effective Ex. Rates IMF Data. (n.d.). Retrieved June 24, 2022, from https://data.imf.org/regular.aspx?key =61545850
- External Sector IMF Data. (n.d.). Retrieved June 20, 2022, from https://data.imf.org/regular.aspx?ke v=63087879
- Finance, A., Review, B., & Oluwole, F. O. (2020). Test of Monetary Approach to Balance of Payments in West Africa Monetary Zone. 4(1), 9–17.
- GDP IMF Data. (n.d.). Retrieved June 24, 2022, from https://data.imf.org/regular.aspx?ke y=63122827
- Gujarati, (2012). Dasar-Dasar D. Ekonometrika (5th ed.). Salemba Empat.
- He, Y. (2017). A Study on the Impact of some Factors on Holdings of Foreign Exchange Reserve in China. American International Journal of Humanities and Social Science, 3(5), 18–28.

Retrieved June 24, 2022, from https://data.imf.org/regular.aspx?ke v=63087882

- Islami, H., & Rizki, C. Z. (2017). Pengaruh Suku Bunga, Kurs dan Inflasi terhadap Cadangan Devisa Indonesia. Jurnal Ilmiah Mahasiswa (JIM), 3(1), 1-15.
- Isramaulina, I., & Ismaulina, I. (2021). Novalina, A., Pembangunan, U., Budi, P., Foreign Exchange Reserves And Factors Affecting Other The Indonesian Economy (Period 2014-2018). *E-Mabis:* Jurnal Ekonomi Manajemen Dan Bisnis, 22(1), 62-70. https://doi.org/10.29103/emabis.v22i1.656
- Jena, N. R. (2020). Determinants of foreign exchange reserves in Brazil : An empirical investigation. May. https://doi.org/10.1002/pa.2216
- Khomo M., Mamba N., L. M. (2018). Determinants of foreign exchange reserves in Eswatini: An ARDL approach. African Review of Economics Finance, and 10(2), 134-150. http://www.separc.co.sz/wpcontent/uploads/2018/12/Article-6\_Determinants-of-foreignreserves.pdf
- Krugman, P. R., & Obstfeld, M. (n.d.). International Economics.
- Merry Indriany, A. ., Dijirimu, M., Anam, H., Sading, Y., & Rafika, I. (2021). The Determinant Analysis of the Indonesia's Foreign Exchange Reserves in 2008 - 2018. Proceedings of the International Conference on Strategic Issues of Economics, Business and, Education (ICoSIEBE 2020), 163(ICoSIEBE 2020), 51-56.

https://doi.org/10.2991/aebmr.k.210 220.010

- Moore, W., & Glean, A. (2016). Foreign adequacy exchange reserve and exogenous shocks. Applied Economics, 490-501. 48(6), https://doi.org/10.1080/00036846.20 15.1083085
- Rusiadi, R., Pembangunan, U., & Budi, P. (2019). Keynesian vs Monetaris *Approach* : *Which Model* Effectively Controls Indonesia ' SEconomy? Keynesian vsMonetaris Approach : Which Model Effectively Controls Indonesia ' s Economy ? July 2020.
- Online, I., & Cetak, I. (2019). Proceeding Seminar Nasional & Call For Papers. 778-790.
- Romero, A. M. (2005). Comparative Study : Factors that Affect Foreign Currency Reserves in China and India. The Park Place Economist, XIII(1), 79-88.
- Sanusi, K. A., Meyer, D. F., & Hassan, A. S. (2019). An investigation of the determinants of foreign exchange Southern African reserves in countries. Journal of International Studies, 12(2), 201-212. https://doi.org/10.14254/2071-8330.2019/12-2/12
- Sayoga, P., & Tan, S. (2017). Analisis Cadangan Devisa Indonesia dan Faktor-Faktor Yang Mempengaruhinya. Prodi Ekonomi Pembangunan, Fakultas Ekonomi dan Bisnis, Universitas Jambi. 12(1), 25-30.
- Suman, В., & Aman, V. (2021).Determinants of Foreign Exchange

Reserves in India.

- Tahun, I. P., Jalunggono, G., Cahyani, Y. T., & Juliprijanto, W. (2020). Pengaruh Ekspor, Impor, dan Kurs Terhadap Cadangan Devisa Abstrak. 22(2), 171– 181.
- *Trade of Goods IMF Data*. (n.d.). Retrieved June 24, 2022, from https://data.imf.org/regular.aspx?ke y=63087885
- Wang, M. (2019). Foreign Direct Investment and Foreign Reserve Accumulation. *Economic Fluctuations Colloquium and Monetary Colloquium, 8*, 1–61.
- Widarjono, A. (2017). Ekonometrika Pengantar dan Aplikasi.